

CPE PPS Data Capture SystemUser Guide

Self-Account Management

Document History

Revision date	Author	Version
07/04/2022	UK Health Security Agency	1.0

Contents

Document History	2
Single Organisation Login	4
Multiple Organisation and/or Role Login	5
Change Password	6
View/Edit User Details	7
Reset Forgotten Password	9
Locked Accounts	11
Updating User Roles	12

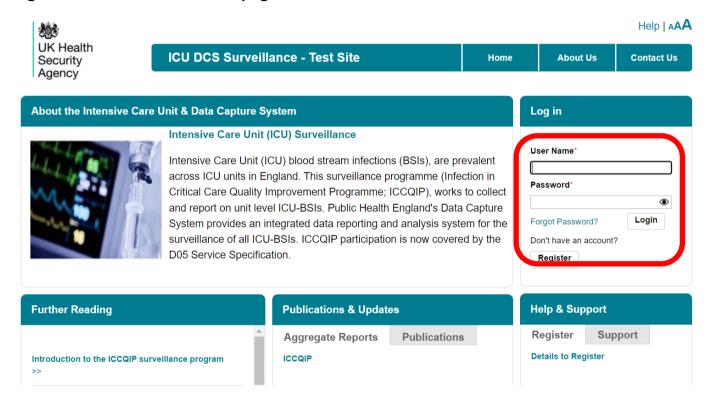
Self-Account Management

Login to the Carbapenemase-Producing Enterobacterales Point Prevalence Survey Data Capture System (CPE PPS DCS)

Single Organisation Login

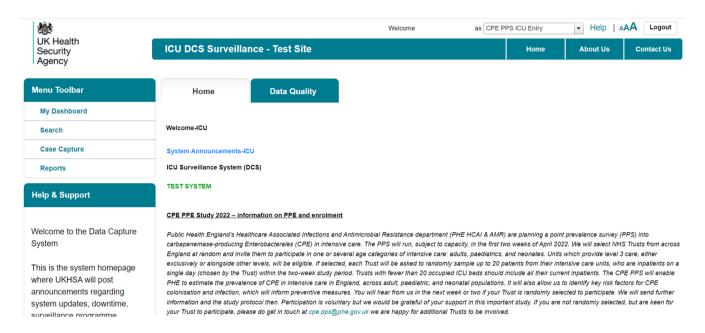
- Go to https://icudcs.phe.org.uk
- The CPE PPS DCS will display the 'Homepage' screen (Figure 1)

Figure 1: CPE PPS DCS Homepage screen



- Enter your 'User Name' (the email address that was used to request your account) and 'Password' in the 'Log in' panel
- Select the 'Login' Button
- You will be prompted for one of your security questions
- The CPE PPS DCS will display the 'Home Dashboard' screen (Figure 2)

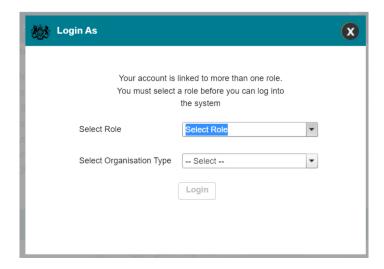
Figure 2: CPE PPS DCS Home Dashboard



Multiple Organisation and/or Role Login

- If you have multiple roles or organisations that you are registered for, the login process is slightly different
- Go to https://icudcs.phe.org.uk
- The CPE PPS DCS will display the 'Homepage' screen
- Enter your 'User Name' (the email address that was used to request your account) and 'Password' in the 'Login' panel
- Select the 'Login' Button
- You will be prompted for one of your security questions
- The CPE PPS DCS will display the 'Login As' screen (Figure 3)

Figure 3: CPE PPS DCS: Login As screen

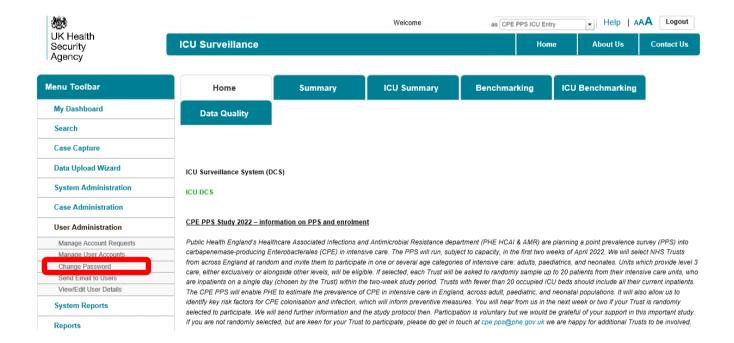


- Select the 'Role' you wish to access the CPE PPS DCS with
- Select the 'Organisation Type' you wish to access the CPE PPS DCS with
- The CPE PPS DCS will display the 'Home Dashboard' screen (Figure 2)

Change Password

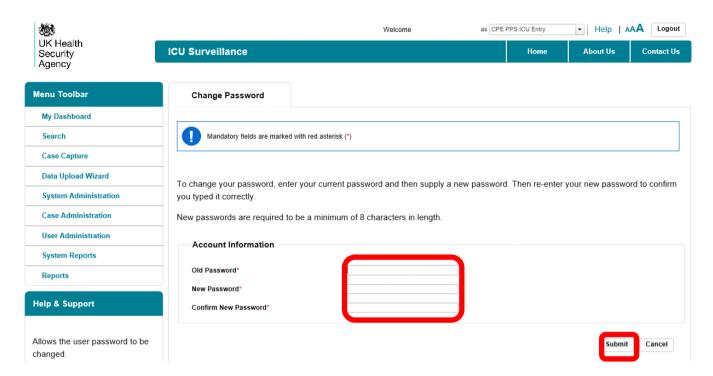
 Access the 'Change Password' option under 'User Administration' tab on the 'Menu Toolbar' on the left-hand side of the screen (Figure 4)

Figure 4: Accessing Change Password option



- Select 'Change Password'
- The CPE PPS DCS will display the 'Change Password' screen (Figure 5)

Figure 5: Change Password screen

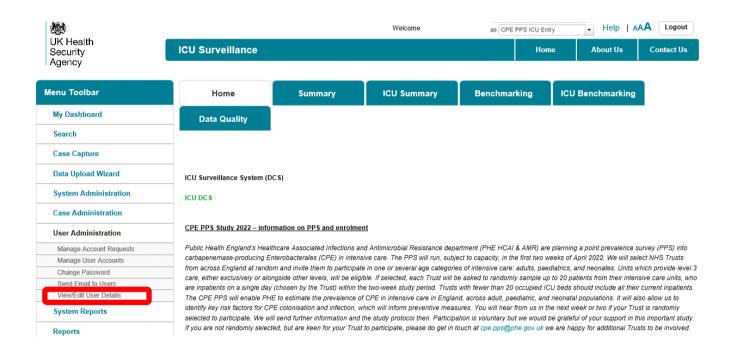


- Enter your 'Old Password'
- Enter your 'New Password'
 - Please note that your new password must not match eight previously used passwords, and your password must be eight or more characters to include at least one capital letter, one numeric character and non-alpha numeric character e.g. #*£)
- Re-enter your new password in 'Confirm New Password'
- Select 'Submit'
- The CPE PPS DCS will display the 'Change Password Success' screen
- Select 'Continue'
- The CPE PPS DCS will display the 'Home Dashboard' screen
- You can access the CPE PPS DCS with your new password the next time you log in

View/Edit User Details

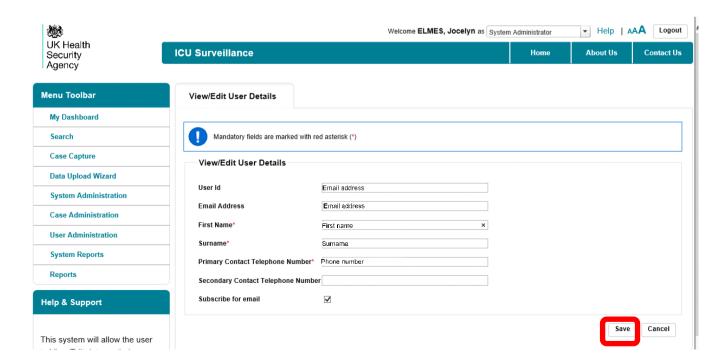
 Access the 'View/Edit User Details' option under 'User Administration' tab on the 'Menu Toolbar' on the left side of the screen (<u>Figure 6</u>)

Figure 6: Accessing View/Edit User Details option



- Select 'User Administration'
- Select 'View/Edit User Details'
- The CPE PPS DCS will display the View/Edit User Details screen (Figure 7)

Figure 7: View/Edit User Details Screen



- If required, update your First Name, Surname, Primary Telephone Number or Secondary Telephone Number
- Select 'Save'
- The CPE PPS DCS will display the 'Home Dashboard' screen

Reset Forgotten Password

- Go to https://icudcs.phe.org.uk
- The CPE PPS DCS will display the 'Homepage' screen
- Navigate to the Log in Panel
- Select 'Forgot Password?' (Figure 8)
- The CPE PPS DCS will display the 'Reset Forgotten Password' screen (Figure 9)

Figure 8: Homepage: 'Forgot Password?' Option

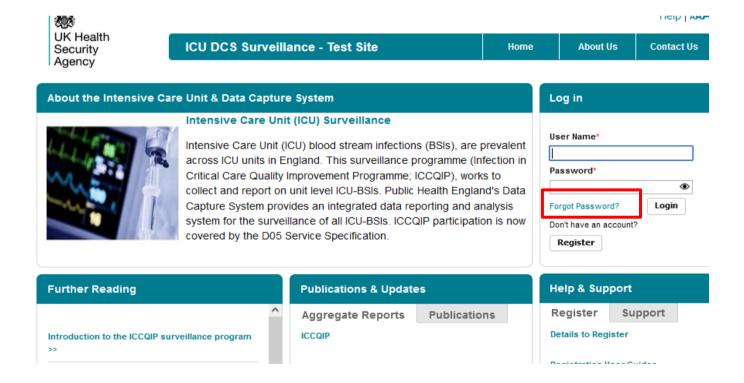
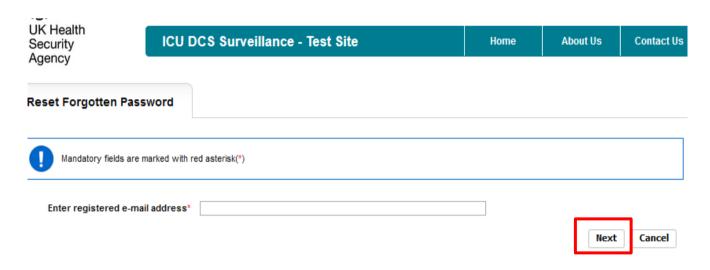
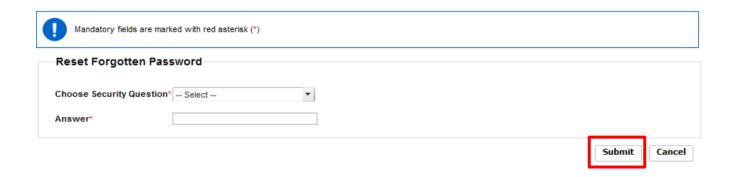


Figure 9: Reset Forgotten Password screen



- Enter your registered e-mail address
- Select 'Next'
- The CPE PPS DCS will prompt you to select a Security Question that was chosen when you created an account (Figure 10)
- Select a Security Question
- Enter the Answer to that security question, please note that answers are case sensitive

Figure 10: Reset Forgotten Password: answering security question



- The CPE PPS DCS will send an email titled 'ICU Data Capture System: Password Reset'
- Select the 'Reset Password' link in the message
- The CPE PPS DCS will display the 'Reset Forgotten Password' screen (Figure 11)

Figure 11: Reset Forgotten Password screen



- Enter your 'New Password'
 - Please note that your new password must not match eight previously used passwords, and your password must be 8 or more characters to include at least one capital letter, one numeric character and non-alpha numeric character e.g. #*£)
- Re-enter your new password in 'Confirm New Password'
- Select 'Submit'
- The CPE PPS DCS will confirm your password has been changed
- Select 'Login'
- The CPE PPS DCS will display the 'Homepage' screen

Locked Accounts

If you have entered the incorrect password on five occasions your account will be automatically locked by the CPE PPS DCS (Figure 12).

Help | AAA UK Health ICU DCS Surveillance - Test Site About Us Contact Us Security Agency About the Intensive Care Unit & Data Capture System Log in Intensive Care Unit (ICU) Surveillance You have reached the limit of Intensive Care Unit (ICU) blood stream infections (BSIs), are prevalent log in attempts and your across ICU units in England. This surveillance programme (Infection in account has now been locked. Critical Care Quality Improvement Programme; ICCQIP), works to collect Please contact your and report on unit level ICU-BSIs. Public Health England's Data Capture Administrator to request an un-lock System provides an integrated data reporting and analysis system for the surveillance of all ICU-BSIs. ICCQIP participation is now covered by the User Name D05 Service Specification. Password • **Further Reading Publications & Updates** Forgot Password? Login Don't have an account? Aggregate Reports Publications Register ICCQIP Introduction to the ICCQIP surveillance program Help & Support Aggregate Quarterly Reports - England >>Unit level reports are produced on a quarterly basis and Register Support

sent to the respective units for their info...

Figure 12: Locked user account after entering incorrect login details

If your account has been locked, you will be notified when you attempt to login to the CPE PPS DCS. Should your account be locked please contact cpe.pps@phe.gov.uk.

Updating User Roles

Infection In Critical Care Quality Improvement

If you need to add or remove roles to your account, for example you may wish to add the CPE PPS ICU Entry user role to your account, please contact your ICU Local Administrator, or if you are an ICU Local Administrator please contact UK HSA.

About the UK Health Security Agency

The UK Health Security Agency is an executive agency, sponsored by the <u>Department of Health</u> and Social Care.

www.ukhsa.gov.uk

© Crown copyright 2022 Version 1.0

For queries relating to this document, please contact: cpe.pps@phe.gov.uk

Published: April 2022

OGL

You may re-use this information (excluding logos) free of charge in any format or medium, under the terms of the Open Government Licence v3.0. To view this licence, visit <u>OGL</u>. Where we have identified any third party copyright information you will need to obtain permission from the copyright holders concerned.



UKHSA supports the UN Sustainable Development Goals

